

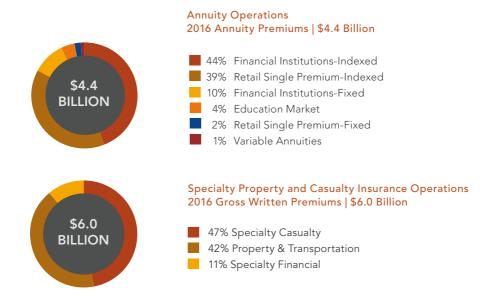
THIRD QUARTER 2017 HIGHLIGHTS



- Core net operating earnings \$1.06 per share, includes \$0.95 per share of after-tax catastrophe losses
- Specialty P&C combined ratio of 99.3% includes 8.4 points of catastrophe losses
- Full year 2017 core net operating earnings guidance revised to \$5.90 \$6.20 per share

# Looking Beyond The Horizon

We are proud of our market-leading specialty property and casualty insurance and annuity businesses. In 2016, over 60% of the P&C Group's gross written premium was produced by top 10-ranked businesses. Our annuity business has been consistently ranked in the top 10 overall and within the top three for sales of fixed-indexed annuities through financial institutions.



#### Third Quarter & First Nine Months 2017 & 2016 and Year End Highlights

	Three months ended Sept. 30,	
Earnings	2017	2016
Core Net Operating Earnings	\$ 95	\$ 134
Core Net Operating Earnings Per Share	\$ 1.06	\$ 1.51
Net Earnings Attributable to Shareholders	\$ 11	\$ 109
Net Earnings Per Share (Diluted)	\$ 0.13	\$ 1.23
	Three months ended Sept. 30,	
Insurance Premiums	2017	2016
Gross Written Premiums: Specialty P&C	\$ 2,104	\$ 1,899
Net Written Premiums: Specialty P&C	\$ 1,433	\$ 1,268
Statutory Premiums: Annuity	\$ 876	\$ 941
Book Value Per Share	Sept. 30, 2017	Dec. 31, 2016
Book Value Per Share	\$ 61.06	\$ 56.55

\$ 55.08

\$ 53.11

Book Value Per Share (excluding unrealized

gains (losses) related to fixed maturities)

AFG's overriding goal is to increase long-term shareholder value.

## **Earnings Per Share**

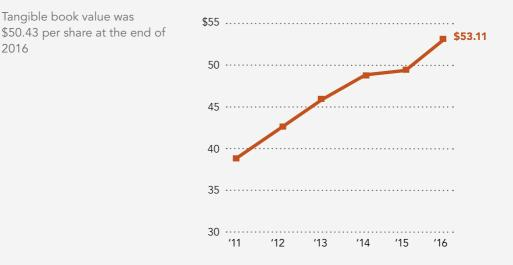
For the year ended December 31

AFG's Earnings per Share data for the years ended 2012-2016 is shown here. AFG believes that core net operating earnings is a useful measure for analysts and investors in considering ongoing operating trends for AFG.



## Book Value Per Share | as of December 31

(Excluding appropriated retained earnings and unrealized gains and losses related to fixed maturities)



#### **Our Business Model**

2016

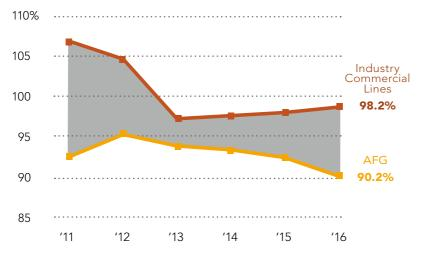
AFG's business model is founded on an entrepreneurial approach that allows local decision-making for underwriting, marketing, claims and policy servicing in each of its niche operations.

#### AFG's COR has been better than the industry average for 29 of the last 31 years.

## Capital and Liquidity

In Millions	Sept. 30, 2017	Dec. 31, 2016
Total Assets	\$60,163	\$55,072
Statutory Surplus – P&C Group		2,939
Adjusted Capital – Annuity Subsidiaries (Policyholder Surplus + Asset Valuation Reserve)	2,433	2,234
Cash & Cash Equivalents	2,349	2,107
Ratio of debt to total adjusted capital <sup>A</sup>		
Including subordinated debt		

A The ratio is calculated by dividing AFG's long-term debt by its total capital, which includes long-term debt, noncontrolling interests and shareholders' equity (excluding unrealized gains (losses) on fixed maturity investments).

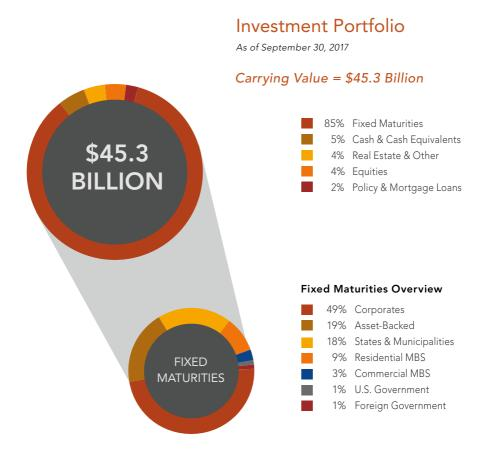


## Statutory Combined Ratio

Industry Commercial Lines based on data from A.M. Best

Each business unit designs its own products, builds its own relationships and develops its own unique distribution strategies. Centralized business support and investment management functions provide a framework for success.

Our investment philosophy is to focus on high-quality investments that maximize returns on a long-term basis, rather than focusing on short-term performance.



- Fixed income investments comprise 92% of the portfolio
- Fixed maturity portfolio is 90% investment grade (98% NAIC 1-2)
- Mortgage-backed securities portfolio is 43% investment grade (96% NAIC 1)

#### More information about our investment portfolio may be found in AFG's Investor Supplement posted on www.AFGinc.com under Quick Links – "Quarterly Results."

American Financial Group, Inc. Investor Relations 301 E. Fourth St., Cincinnati, OH 45202 513-579-6739 / www.AFGinc.com

The service marks used within this report are the property of American Financial Group, Inc. or subsidiaries, including but not limited to, the American Financial Group eagle logo and the word marks "Great American<sup>®</sup>", "Great American Insurance Group<sup>®</sup>" and the names of various products and services described within and offered by one of the members of the American Financial Group. For a complete list of all service marks owned by Great American, please visit the website www.AFGinc.com. © 2017 American Financial Group, Inc. All rights reserved. 0199-17-AFG (11/2017)



Great American Insurance Company is rated A+ (Superior) by A.M. Best Company and has maintained a financial strength rating of A (Excellent) or higher since 1908.



## Ratings | Property & Casualty Insurance Companies

	A.M. Best	Standard & Poor's	Moody's
Great American Insurance Company	A+ (Superior)	A+	A1
American Empire Surplus Lines Insurance Company	A+ (Superior)	A+	Not Rated
Mid-Continent Casualty Company	A+ (Superior)	A+	Not Rated
National Interstate Insurance Company	A (Excellent)	Not Rated	Not Rated
Vanliner Insurance Company	A (Excellent)	Not Rated	Not Rated
Republic Indemnity Company of America	A (Excellent)	A+	A3
Bridgefield Casualty Insurance Company	A (Excellent)	A+	Not Rated
Bridgefield Employers Insurance Company	A (Excellent)	A+	Not Rated
El Águila, Compañía de Seguros	A- (Excellent)	Not Rated	Not Rated
Neon Underwriting Limited <sup>1</sup>	A (Excellent)	A+	Not Rated
Great American International Insurance DAC	Not Rated	A+	Not Rated



Great American's P&C Group was selected as one of the Ward's 50<sup>®</sup> Top Performing Insurance Companies for 2017.

# Ratings | Annuity Companies

	A.M. Best	Standard & Poor's	Moody's
Great American Life Insurance Company	A (Excellent)	A+	A2
Annuity Investors Life Insurance Company	A (Excellent)	A+	Not Rated

<sup>1</sup>Ratings for Neon Underwriting are determined by the rating of Lloyd's. See Lloyd's website for a discussion of these ratings.

This document contains certain statements that may be considered "forward-looking statements" and are based on estimates, assumptions and projections which management believes are reasonable but by their nature subject to risks and uncertainties. The Private Securities Litigation Reform Act of 1995 provides a safe harbor for forward-looking statements. Refer to AFG's filing on Form 10-Q as of September 30, 2017 for more information.